

NOTES ON GEOGRAPHIC DISTRIBUTION

Check List 18 (3): 501–506 https://doi.org/10.15560/18.3.501



# New records of three lace bug species from Laos (Hemiptera, Heteroptera, Tingidae)

Jun Souma<sup>1,2\*</sup>, Geonho Cho<sup>3</sup>, Seunghwan Lee<sup>4</sup>

- 1 Entomological Laboratory, Graduate School of Bioresource and Bioenvironmental Sciences, Kyushu University, Fukuoka, Japan kodokusignal @gmail.com https://orcid.org/0000-0002-2238-5015
- 2 Research Fellowship for Young Scientists (DC1), Japan Society for the Promotion of Science, Tokyo, Japan

- 3 Department of Forest Resources, Sunchon National University, Suncheon, Republic of Korea geonho@scnu.ac.kr https://orcid.org/0000-0003-1999-6963
- 4 Insect Biosystematics Laboratory, Research Institute of Agriculture and Life Science, Department of Agricultural Biotechnology, Seoul National University, Republic of Korea seung@snu.ac.kr https://orcid.org/0000-0003-3026-5328
- \* Corresponding author

#### **Abstract**

We report from Laos for the first time two genera and three species of lace bugs (Hemiptera, Heteroptera, Tingidae). This brings the number of tingids reported from Laos to 25 genera and 32 species. The two genera are *Eritingis* Drake & Ruhoff, 1962 and *Haedus* Distant, 1904, and the three species are *Eritingis recentis* (Drake & Poor, 1937), *Haedus vicarius* (Drake, 1927), and *Trachypeplus jingae* Dang, Guilbert & Bu, 2013.

#### **Keywords**

Eritingis recentis, Haedus vicarius, Indochinese Peninsula, Oriental Region, Southeast Asia, Trachypeplus jingae

Academic editor: Hélcio Gil-Santana | Received 8 March 2022 | Accepted: 17 April 2022 | Published 13 May 2022

Citation: Souma J, Cho G, Lee S (2022) New records of three lace bug species from Laos (Hemiptera, Heteroptera, Tingidae). Check List 18 (3): 501–506. https://doi.org/10.15560/18.3.501

#### Introduction

Lace bugs (Hemiptera, Heteroptera, Tingidae) are members of the phytophagous terrestrial true bugs and are generally monophagous or stenophagous, with more than 2,613 species within 318 genera (Schuh and Weirauch 2020). However, so far there have only been three reports of lace bugs from Laos, with 29 known species belonging to 23 genera (Lis 1999; Guilbert 2007; Souma et al. 2022). This prompted us to look for new and unrecorded species of lace bugs in Laos.

Among the collection of lace bugs from Laos, we identified *Eritingis recentis* (Drake & Poor, 1937), *Haedus vicarius* (Drake, 1927), and *Trachypeplus jingae* 

Dang, Guilbert & Bu, 2013. Here, we report, for the first time, these three lace bug species from Laos. Two genera—*Eritingis* Drake & Ruhoff, 1962 and *Haedus* Distant, 1904—also are newly reported from this country.

#### Methods

We obtained lace bug specimens from expedition teams of Seoul National University (2012–2015), who had a small collection of the bugs from their trip to Laos. We observed and measured morphological characteristics of these dried specimens using a stereoscopic microscope

502 Check List 18 (3)

(SZ60; Olympus, Tokyo, Japan) equipped with an ocular grid. The specimens were photographed using a digital microscope (Dino-Lite Premier M; Opto Science, Tokyo, Japan), and image stacks were processed using Adobe Photoshop 2021 v. 22.5.1 (Adobe Inc., California, USA).

All specimens examined in this study were deposited in the Entomological Laboratory, Faculty of Agriculture, Kyushu University, Fukuoka, Japan (ELKU), and Seoul National University, Seoul, Republic of Korea (SNU).

Distribution records of species were mapped using SimpleMappr software (Shorthouse 2010). Geographical coordinates were obtained using Google Maps. We used Adobe Photoshop 2021 v. 22.5.1 to edit the maps.

#### Results

From the specimen collections of expedition teams, we identified and recorded the presence of two genera (*Eritingis* and *Haedus*) and three species (*E. recentis*, *H. vicarius*, and *Trachypeplus jingae*) of lace bugs in Laos for the first time.

#### Eritingis recentis (Drake & Poor, 1937) Figures 1A, 2A

New records. LAOS – Vientiane Province • Vientiane District, Plant Protection Center; 17°52′18.7″N, 102°39′ 48.0″E; 11.II.2014; Geonho Cho leg.; 1 ♀ SNU.

**Differential diagnosis.** Eritingis recentis resembles E.

agyiates Drake & Ruhoff, 1962 in general appearance, but the former is easily distinguished from the latter by the longer body, 3.0–3.2 mm (Laotian specimen 3.0 mm; 2.7 mm in *E. agyiates*) and the labium reaching the anterior margin of metasternum (Fig. 1A; reaching anterior margin of mesosternum in *E. agyiates*; Souma 2021).

Identification. The recorded specimen (Figs. 1A, 2A) matches well with the photographs of the holotype (National Museum of Natural History, Smithsonian Institution 2022), the Japanese and Thai specimens (Souma 2021), illustrations (Drake and Ruhoff 1962; Drake and Ruhoff 1965), and the original description (Drake and Poor 1937a) of *E. recentis* in terms of their morphological characteristics except for the length of the labium. The Laotian specimen differs from the other known specimens in that the labium reaches the middle part of the mesosternum. In the present study, we considered differences in labial length as intraspecific variation. Therefore, we identified the Laotian specimen as *E. recentis*.

**Distribution** (Fig. 3). Indonesia, Japan, Laos, Malaysia, Papua New Guinea, Singapore, Thailand, and Vietnam (Drake and Poor 1937a, 1937b; Drake 1947; Drake and Ruhoff 1965; Tomokuni 2008; Souma 2021; present study).

**Biology.** Adults have been collected in almost all seasons (Drake and Ruhoff 1965; Tomokuni 2008; Souma 2021; present study). The nymph is unknown.


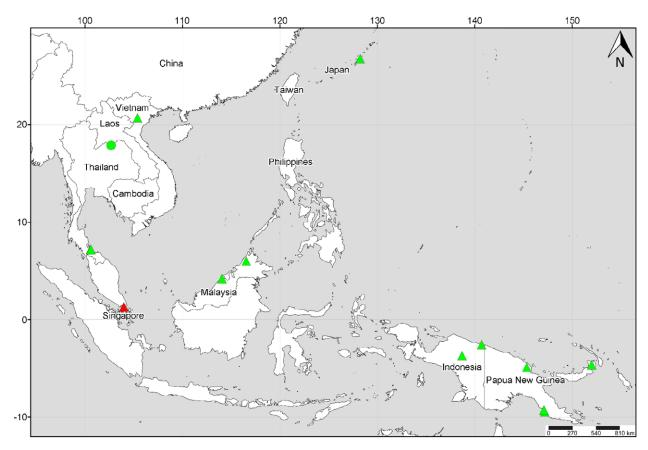


Figure 1. Dried specimens of three lace bug species from Laos, dorsal view. A. Eritingis recentis. B. Haedus vicarius. C. Trachypeplus jingae. Scale bars: 1.0 mm.



**Figure 2.** Diagnostic characters of two lace bug species from Laos. **A.** Labium and sternal lamina of *Eritingis recentis*, ventral view. **B.** Pronotum of *Haedus vicarius*, lateral view. **C.** Labium and sternal lamina of *Trachypeplus jingae*, ventral view. Scale bars: 0.2 mm.



**Figure 3.** Collection sites of *Eritingis recentis*. Red icon = type locality; green icons = other localities. Circle = new record; triangles = known records.

#### *Haedus vicarius* (Drake, 1927) Figure 1B

New records. LAOS – Bolikhamsai Province • Thaphabath District, PKK NBCA, Tad Xai waterfall; 18°27′ 06.6″N, 103°08′40.4″E; 7.XII.2012; Lee, Duwal & Choi leg.; 1  $\Im$ , 2  $\Im$ , 1 abdomen missing SNU • Thaphabath District, Phou Khao Khouay Biodiversity Conservation Area, Checkpoint 5 km to Tad Xai waterfall;

18°26′26.7″N, 103°09′12.2″E; 27.II.2013; Lee, Duwal & Kim leg.; 1  $\circlearrowleft$  ELKU.

**Differential diagnosis.** *Haedus vicarius* resembles *H. javancus* Drake, 1953 in general appearance, but the former is easily distinguished from the latter by its paler coloration (darker in *H. javancus*) and the shorter body less than 3.0 mm (Laotian specimens: 2.6–2.9 mm) (Fig. 1B; 3.1 mm in *H. javancus*; Drake 1953).

504 Check List 18 (3)

**Identification.** The above-recorded specimens (Fig. 1B) match well with the photographs and illustrations of a Chinese specimen (Jing 1981) and the original description (Drake 1927) of *H. vicarius* in terms of morphological characteristics. Therefore, we identify the Laotian specimens as *H. vicarius*.

**Distribution** (Fig. 4). China, India, Indonesia, Laos, the Philippines, Thailand, and Vietnam (Drake 1927, 1936, 1938; Drake and Poor 1937a, 1937b; Jing 1981; Guilbert 2015; Guilbert and Guidoti 2018; present study).

**Biology.** Adults have been collected in almost all seasons (Drake and Poor 1937a, 1937b; Drake 1938; Guilbert 2015; Guilbert and Guidoti 2018; present study). The nymph has been collected in November (Guilbert 2015).

# *Trachypeplus jingae* Dang, Guilbert & Bu, 2013 Figures 1C, 2B, C

New records. LAOS – Khammouane Province • Thakhek District, Phou Hin Poun NBCA, Buddha cave; 17° 43′01.8″N, 104°47′55.5″E; 25.XII.2013; Duwal & Lee leg.;  $1 \circlearrowleft 1 \hookrightarrow ELKU$ ,  $1 \hookrightarrow ELKU$ ,

Dang et al. 2013).

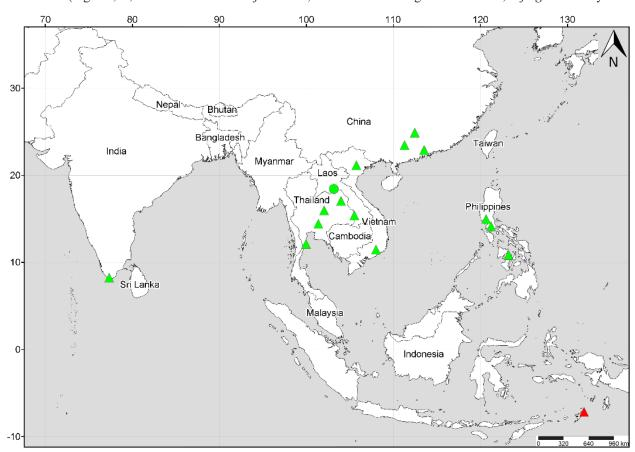
**Identification.** The above-recorded specimens (Fig. 1C) match well the photographs and the original description (Dang et al. 2013) of *T. jingae* in terms of their morphological characteristics. Therefore, we identified the Laotian specimens as *T. jingae*.

**Distribution** (Fig. 5). China and Laos (Dang et al. 2013; present study).

**Biology.** Adults have been collected in April, May and December (Dang et al. 2013; present study). The nymph is unknown.

#### Discussion

The distribution pattern of the three species of lace bugs, *Eritingis recentis*, *Haedus vicarius*, and *Trachypeplus jingae*, is sparse and outdated. The northernmost (Japan) and southernmost (Papua New Guinea) occurrences of *E. recentis* are at least 4,500 km apart, and the easternmost (Papua New Guinea) and westernmost (Thailand) localities are at least 5,500 km apart (Fig. 3). For *H. vicarius*, the northernmost (China) and southernmost (Papua New Guinea) known occurrences are at least 4,300 km apart, and the easternmost (Philippines) and westernmost (India) occurrences of this species are at least 6,600 km apart (Fig. 4). *Eritingis recentis* and *H. vicarius* appear to be widely distributed in the Oriental and Oceanian regions. Until now, *T. jingae* has only been



**Figure 4.** Collection sites of *Haedus vicarius*. Red icon = type locality; green icons = other localities. Circle = new record; triangles = known records.

recorded from two localities in China (Dang et al. 2013). The newly record of *T. jingae* from Laos and the type locality in China are at least 600 km apart. Our report of *T. jingae* from Laos represents the southernmost and easternmost occurrence of this species (Fig. 5). *Trachypeplus jingae* also appears to be widely distributed in the Oriental region, at least on the Indochinese Peninsula. The three lace bug species newly recorded in the present study might be distributed throughout the Indochinese Peninsula. Our findings indicate that the tingids of Laos and Southeast Asia have been poorly studied, and hence there is a need for extensive field surveys in these regions so that more species can be discovered in the future.

## Acknowledgements

We express our sincere thanks to Hélcio R. Gil-Santana (Instituto Oswaldo Cruz, Rio de Janeiro, Brazil) and the two anonymous reviewers for critical comment to the manuscript. We thank Ram Keshari Duwal (Agriculture and Agri-Food Canada Environmental Health, Canada) for collecting specimens and assisting in the field. This work was partly supported by a Grant-in-Aid for JSPS Fellows (JP20J20483) from the Japan Society for the Promotion of Science, Tokyo, Japan (JS); the Basic Science Research Program through the National Research Foundation of Korea (NRF) funded by the Ministry of Education (2020R1I1A1A01074074) (GC); and a grant from the

National Institute of Biological Resources (NIBR) funded by the Ministry of Environment (MOE) of the Republic of Korea (NIBR202006203) (SL). We thank Editage (www. editage.jp) for the English language editing.

#### Author's Contributions

Formal analysis: JS, GC, SL. Investigation: JS, GC, SL. Methodology: JS. Visualization: JS. Validation: JS, GC, SL. Writing – original draft: JS, GC. Writing – review and editing: JS, GC.

### References

Dang K, Guilbert E, Bu W (2013) New species and records of the genus Trachypeplus Horváth (Hemiptera: Tingidae) from China. Zootaxa 3669 (4): 531–550. https://doi.org/10.11646/zootaxa.3669.4.7

Drake CJ (1927) Tingidae from the Far East (Hemiptera). The Philippine Journal of Science 32 (1): 53–59.

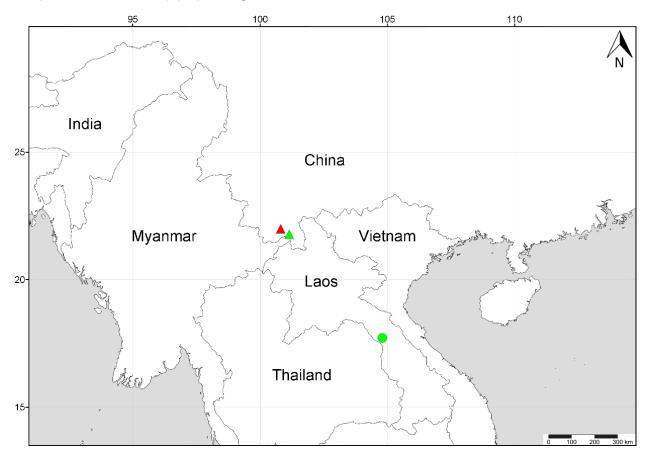
Drake CJ (1936) An undescribed tingitid from south India. The Journal of the Bombay Natural History Society 39 (1): 145.

Drake CJ (1938) Chinese Tingitidae (Hemiptera). Lingnan Science Journal 17 (2): 195–197.

Drake CJ (1947) Tingidae (Hemiptera) from the Orient and South Pacific. Musée Heude, Notes d'Entomologie Chinoise 11 (7): 225–231.

Drake CJ (1953) Synonymic data and descriptions of new genera and species of Tingidae (Hemiptera). The Great Basin Naturalist 13 (3–4): 91–99.

Drake CJ, Poor ME (1937a) Tingitidae from Malaysia and Madagascar (Hemiptera). The Philippine Journal of Science 62 (1): 1–19. Drake CJ, Poor ME (1937b) Some Tingitidae (Hemiptera) from Ocea-



**Figure 5.** Collection sites of *Trachypeplus jingae*. Red icon = type locality; green icons = other localities. Circle = new record; triangles = known records.

- nia. Iowa State College Journal of Science 11 (4): 397-404.
- Drake CJ, Ruhoff FA (1962) Synonymic notes and descriptions of new Tingidae (Hemiptera). Studia Entomologica 5: 489–506.
- Drake CJ, Ruhoff FA (1965) Lacebugs from New Guinea, Borneo, Solomons, and other islands of the South Pacific and Indian oceans (Hemiptera: Tingidae). Pacific Insects 7 (2): 243–290.
- Guilbert E (2007) Tingidae (Hemiptera: Heteroptera) from Laos: new species and new records. Zootaxa 1442 (1): 1–18. https://doi.org/10.11646/zootaxa.1442.1.1
- Guilbert E (2015) New species and new records of Tingidae (Hemiptera: Heteroptera) from Vietnam. Zootaxa 3956 (4): 531–546. https://doi.org/10.11646/zootaxa.3956.4.5
- Guilbert E, Guidoti M (2018) New species and new records of Tingidae (Hemiptera. Heteroptera) from Thailand. Zootaxa 4482 (2): 274–296. https://doi.org/10.11646/zootaxa.4482.2.3
- Jing HL (1981) Tingidae. In: Hsiao TY, Ren SZ, Zheng LY, Jing HL, Zou HG, Liu SL (Eds.) 中国蝽类昆虫鉴定手册 (半翅目异翅亚目) 第二册 [A handbook for the determination of the Chinese Hemiptera-Heteroptera (Volume II)]. Science Press, Beijing, China, 271—368, pls. 42–50 [in Chinese with English summary].
- Lis B (1999) Two new species of the subfamily Cantacaderinae from Laos (Heteroptera: Tingidae). Polski Pismo Entomologiczne 68: 23–28.

- National Museum of Natural History, Smithsonian Institution (2022) Perissonemia recentis Drake & Poor, 1937. Holotype. http://n2t.net/ark:/65665/359ca28b9-fd2c-4861-a6f2-31d93df09a21. Accessed: 2022-2-26.
- Schuh RT, Weirauch C (2020) True bugs of the world (Hemiptera: Heteroptera). Classification and natural history (second edition). Siri Scientific Press, Manchester, UK, 768 pp., 32 pls.
- Shorthouse DP (2010) SimpleMappr, an online tool to produce publication-quality point maps. http://www.simplemappr.net. Accessed: 2022-2-25.
- Souma J (2021) First record of the lace bug genus *Eritingis* (Drake and Ruhoff) (Hemiptera: Heteroptera: Tingidae) from Japan and Thailand. Biodiversity Data Journal 9: e63188. https://doi.org/10.3897/bdj.9.e63188
- Souma J, Cho G, Lee S (2022) Alloiothucha artocarpi (Horváth) (Hemiptera: Heteroptera: Tingidae) found on jackfruit, Artocarpus heterophyllus Lam. (Moraceae): first representative of the genus from Laos, and the synonymy of Cetiothucha Drake & Ruhoff. Zootaxa 5099 (3): 369–381. https://doi.org/10.11646/zootaxa.5099.3.5
- Tomokuni M (2008) A small collection of Tingidae (Insecta, Heteroptera) from Sarawak, East Malaysia, with a checklist of the known species. Memoirs of the National Science Museum 45: 53–67.