

Check List the journal of biodiversity data

NOTES ON GEOGRAPHIC DISTRIBUTION

Check List 11(4): 1690, 13 July 2015 doi: http://dx.doi.org/10.15560/11.4.1690 ISSN 1809-127X © 2015 Check List and Authors

Medium and large-sized mammals in a Cerrado area of the state of Goiás, Brazil

Dieferson da Costa Estrela¹, Daniele Cipriano de Souza², Joyce Moreira de Souza² and André Luis da Silva Castro^{2, 3*}

- 1 Universidade Federal de Goiás, Programa de Pós-Graduação em Biodiversidade Animal, Avenida Esperança, Setor Itatiaia, CEP 74690-900, Goiânia, GO, Brazil
- 2 Instituto Federal Goiano Câmpus Urutaí, Licenciatura em Ciências Biológicas. Rodovia Geraldo Silva Nascimento km 2.5, CEP 75790-000, Urutaí, GO, Brazil
- 3 Departamento de Ciências Biológicas, Núcleo de Pesquisa em Ciências Ambientais e Biológicas, Rodovia Geraldo Silva Nascimento km 2.5, CEP 75790-000, Urutaí, GO, Brazil

1

* Corresponding author. E-mail: andre.castro@ifgoiano.edu.br

Abstract: Brazilian mammal fauna is considered to be the richest of the Neotropical region. However, in several regions of the country, there are gaps in the knowledge of its mammal fauna. Thus, we conducted a survey of the medium and large-sized mammal species in the fragmented Cerrado region in the southeast area of the state of Goiás. Nonlinear transects were conducted in 28 sessions over 13 months using direct observation methods, indirect observation methods (scratches, footprints, feces and lairs) and camera trapping. Twenty-five species belonging to eight orders were recorded. The species richness estimated by the Jackknife 1 method was 24.89 (±1.61) species in the transects and 16.88 (±1.29) species in camera trap, with stabilization of the species accumulation curves. Among the recorded species, 5 were endangered at the national level, and three were globally endangered. The high species richness found in the area in addition to the presence of endangered species highlights the need for conservation measures for the study site.

Key words: mammals, species richness, hotspot, inventory, footprints

INTRODUCTION

Brazil has a rich mammal fauna, consisting of 701 species (Paglia et al. 2012), and is the richest country the world in terms of mammal species (Fonseca et al. 1996). Among the Brazilian biomes, the Cerrado (Brazilian savannah) is considered a global hotspot for the conservation of biodiversity (Myers et al. 2000) and has the third highest mammal species richness of Brazil with 251 species. Among these species, 12.75% (n = 32) are

endemic to the Cerrado biome (Paglia et al. 2012), and 35 medium- and large-sized species are on the Brazilian list of endangered species (MMA 2014).

The high richness of the Cerrado mammal community can be explained by the influence of other biomes, such as the Amazonia and the Atlantic Forest (Costa 2003; Johnson et al. 1999). However, the Cerrado suffers from intense anthropogenic effects, including accelerated habitat degradation and subsequent fragmentation (Grecchi et al. 2014). Currently, only 47% of the original coverage remains, and it is distributed very unevenly (Beuchle et al. 2015).

The habitat fragmentation can cause important changes in the mammal community, specially the mediumo and large-sized ones, by reducing their structural complexity and the species richness (Chiarello 1999). The populations of large carnivores can be even more sensitive to anthropic changes, undergoing the direct impacts of hunting and being exposed to higher extinction risks as the density of humans in the areas occupied by these animals increases (Woodroffe 2000). The conflict between humans and wild animals has been reported by several authors (Graham et al. 2004; Mendonça et al. 2011; Ciuti et al. 2012; Alves et al. 2012; Margalida et al. 2014), who suggest that such conflict is one of the main threats to the preservation of the animal populations. Besides, some medium- and large-sized mammals are hunted as a form of population control, either because these animals are considered dangerous to humans or because they cause damage to plantations and attack domestic animals (Alves et al. 2012).

In relation to the Cerrado fragmentation, the less conserved areas are found in the states of Goiás, Minas Gerais, São Paulo and Mato Grosso do Sul. There is a clear gap regarding the knowledge of mammals in the state of Goiás and there is no list of endangered animals for the state (Chiarello et al. 2008), which reinforces the need to develop studies that aim to understand and evaluate the status of the regional mammal fauna.

In face of the anthropic impacts to medium- and largesized mammal species (Chiarello 1999; Woodroffe 2000) and the gaps in sampling areas where these animals occur (Costa et al. 2005), the objective of the present study was to provide an inventory and assessment of the diversity of medium- and large-sized mammal species in the fragmented Cerrado region in the municipality of Urutaí, southeastern state of Goiás.

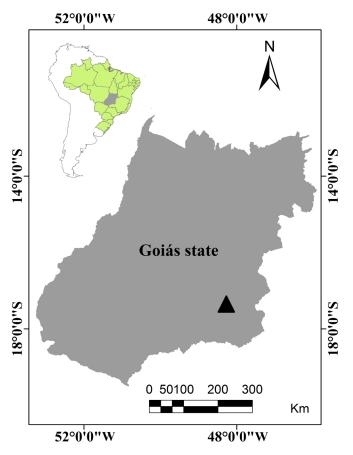


Figure 1. Map of Goiás state (gray), in Brazil; triangle represents the study area, in Goiano Federal Institute.

MATERIALS AND METHODS Study site

The study was conducted in an area of fragmented and anthropically modified Cerrado biome, belonging to the Goiano Federal Institute – Urutaí Campus [Instituto Federal Goiano – Campus Urutaí (IF Goiano – Campus Urutaí)], which is located in the Urutaí municipality, state of Goiás, Brazil (Figure 1). The municipality is located in southeastern Goiás (17°27′52.73″ S, 048°12′6.78″ W), a region denominated the Goiás Massif, which predominantly consists of plateaus with altitudes between 685 and 988 m (Silva 2003).

According to the Köppen-Geiger classification, the region has a humid tropical climate (Aw) with a dry season and an average annual temperature of 23.4°C. There are two distinct seasons: a rainy season from October to March and a dry season, from April to September. The average annual rainfall is 1,402 mm, and there is a dense drainage network (Melo 1995).

The study area totaled 512 ha and is characterized by a mosaic formed by fragments of native Cerrado vegetation with different vegetation physiognomies (Riparian Forest, Gallery Forest and Semideciduous Forest in various successional stages) and areas used for grazing, agriculture and civil construction.

Data collection

We used Wilson and Reeder's (2005) taxonomic classification system. All mammal species recorded during surveys were annotated except bats, small rodents, and marsupials (<1 kg of body weight).

The sampling was conducted between the months of June 2013 and June 2014. We used direct observation methods and indirect observation methods (traces of animal presence, such as scratches, footprints, feces and dens) to sample the transects. We also employed a Trophy Cam (119456 Bushnell®) camera trap in stations outside the transects.

The sampling period in the transects totaled 28 sampling units, divided in morning, afternoon and night shifts, in 10 transects, with a minimum of two repetitions per transect and an average duration of 5 h in each unit. In the daily observations the transects were covered on foot; during the night, a car was used, keeping an average speed of 20 km/h. The camera trap was positioned an average of 30 cm from the ground and remained at each sampling station for 15 days, totaling 347 days. Bait, consisting of sardines and bananas, was placed close to the camera traps to increase the success of the survey. We used the works of Mamede and Alho (2008) and Azevedo and Lemos (2012) as references for species identification.

Data analysis

Species richness was estimated by producing species accumulation curves and increasing sampling effort between sample units in transects and camera trapping in an independent way, in order to assess sampling efficiency by the effort made (Colwell and Coddington 1994). The mean accumulation curves were obtained for one nonparametric estimator – Jackknife 1, which considers as rare a species that appears in only one sample (Heltshe and Forrester 1983). The Jackknife 1 estimator yielded the smallest standard error values and confidence interval. It also reflects the curve stabilization (Santos 2003) as shown in Bocchiglieri et al. (2010). The curves were drawn by means of the EstimateSWin 8.2 program (Colwell 2013). The confidence interval of the

estimated species richness (95 %) was calculated using Statistica software (version 7.0).

RESULTS

We recorded, in the study area, 25 mammal species belonging to eight orders (Table 1). Twenty-two were

recorded along the transects, 15 by camera trapping, and one by direct observation outside the sampling period. Of these, *Didelphis albiventris* Lund, 1840 and *Sylvilagus brasiliensis* Linnaeus, 1758 are considered to be small-sized mammals (< 1 kg of body weight) and were included in the present inventory and in the

Table 1. Species sampled in the study area and the type of record and conservation status based on the international list of threatened species (IUCN) and *Lista Nacional Oficial de Spécies da Fauna Ameaçadas de Extinção* – National Official List of Endangered Fauna Species (MMA 2014). Fo – footprints, Vi – visualization, Fe – feces, Sc – scratches, CT – camera trap, La – lair. Conservation status: LC – least concern, NT – near threatened, VU – vulnerable, DD – data deficient, NI – not included.

Taxon	Common name	Record	Status	
			IUCN	Brazil
ORDER ARTIODACTYLA				
Family Cervidae				
Mazama gouazoubira (G. Fischer, 1814)	Brown Brocket	Fo, Fe, CT	LC	NI
Family Tayassuidae				
Pecari tajacu (Linnaeus, 1758)	Collared Peccary	Fo, Vi, Fe, CT	LC	NI
ORDER CARNIVORA				
Family Canidae				
Cerdocyon thous (Linnaeus, 1766)	Crab-eating Fox	Fo, Fe, CT	LC	NI
Chrysocyon brachyurus (Illiger, 1815)	Maned Wolf	Fo, Fe	NT	VU
ycalopex vetulus (Lund, 1842)	Hoary Fox	Fo, Vi, Fe	LC	VU
amily Felidae				
eopardus pardalis (Linnaeus, 1758)	Ocelot	Sc, CT	LC	NI
uma concolor (Linnaeus,1771)	Puma	Sc	LC	VU
amily Mephitidae				
onepatus semistriatus (Boddaert, 1785)	Striped Hog-nosed Skunk	Fo, Vi	LC	NI
amily Procyonidae				
rocyon cancrivorus (G. Cuvier, 1798)	Crab-eating Racoon	Fo	LC	NI
lasua nasua (Linnaeus, 1766)	South American Coati	Fo, Sc, CT	LC	NI
amily Mustelidae				
ira barbara (Linnaeus, 1758)	Tayra	Fo, CT	LC	NI
ontra longicaudis (Olfers, 1818)	Neotropical Otter	Vi	DD	NI
ORDER CINGULATA				
amily Dasypodidae				
abassous unicinctus (Linnaeus, 1758)	Southern Naked-tailed Armadillo	Vi, La	LC	NI
Dasypus novemcinctus Linnaeus, 1758	Nine-banded Armadillo	Fo, CT, La	LC	NI
uphractus sexcinctus (Linnaeus, 1758)	Yellow Armadillo	Fo, CT, La	LC	NI
riodontes maximus (Kerr, 1792)	Giant Armadillo	CT, La	VU	VU
ORDER DIDELPHIMORPHIA				
amily Didelphidae				
Didelphis albiventris Lund, 1840	White-eared Opossum	СТ	LC	NI
ORDER LAGOMORPHA				
amily Leporidae				
ylvilagus brasiliensis (Linnaeus, 1758)	Tapeti	Vi, CT	LC	NI
ORDER PILOSA				
amily Myrmecophagidae				
<i>lyrmecophaga tridactyla</i> Linnaeus, 1758	Giant Anteater	Fo, Vi, Fe, CT	VU	VU
amandua tetradactyla (Linnaeus, 1758)	Southern Tamandua	Vi, CT	LC	NI
ORDER PRIMATES		<u></u>		
amily Cebidae				
Sapajus libidinosus (Spix, 1823)	Bearded Capuchin	Vi	LC	NI
ORDER RODENTIA				
amily Erethizontidae				
oendou prehensilis (Linnaeus, 1758)	Brazilian Porcupine	CT	LC	NI
amily Caviidae				
dydrochoerus hydrochaeris (Linnaeus, 1766)	Capybara	Fo, Fe	LC	NI
amily Dasyproctidae				
Dasyprocta azarae Lichtenstein, 1823	Azara's Agouti	Fo	DD	NI
amily Cuniculidae	-			
Cuniculus paca (Linnaeus, 1766)	Spotted Paca	Fo, CT	LC	NI

species richness estimation because of their reliable identification, similar to the studies by Chiarello (2000) and Prado et al. (2008). After the sampling period, *Lontra longicaudis* (Olfers, 1818) was recorded and included in the species list, but was excluded from the species richness estimation.

The species richness estimated by the Jackknife 1 method totaled 24.89 (± 1.61) species in transects and 16.88 (± 1.29) by camera trapping in the study area (Figure 2) based on the presence/absence of 22 mammal species in transects and 15 by camera trapping.

The order Carnivora exhibited the highest species richness, accounting for 40 % (n = 10) of the recorded species, followed by Cingulata and Rodentia, each with 16% (n = 4).

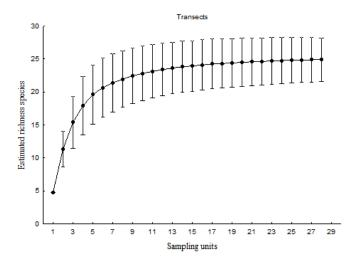
Among the identification methods used, the camera trap and footprints had higher numbers of species recorded, each with a total of 60% (n = 15) of the species. In addition, 32% (n = 8) of the species were recorded by only one sampling method.

Among the native mammals recorded (Table 1), five are included on the Brazilian List of Endangered Species (MMA 2014): Chrysocyon brachyurus (Illiger, 1815), Lycalopex vetulus (Lund, 1842), Puma concolor (Linnaeus, 1771), Myrmecophaga tridactyla Linnaeus, 1758 and Priodontes maximus (Kerr, 1792). Among these, three were also included in the international list of threatened species (IUCN 2014.2): C. brachyurus as "near threatened" and M. tridactyla and P. maximus as "vulnerable".

In addition to the 25 native species, three exotic species were recorded in the study area: the domestic dog (*Canis lupus familiaris* Linnaeus, 1758), cattle (*Bos taurus* Linnaeus, 1758) and the domestic cat (*Felis catus* Linnaeus, 1758). The exotic species occurred predominantly in anthropically modified areas, being sporadically recorded in less disturbed areas.

DISCUSSION

This study showed high species richness compared to other inventories in the state of Goiás and the presence of endangered species is also noteworthy. Silva (2012) inventoried 20 medium- and large-sized mammal species in a municipality neighboring Urutaí through direct and indirect methods. In Goiás, other studies had previously recorded 23 species from the Silvânia National Forest (Campos and Lage 2010) and 28 species in Emas National Park (Silveira et al. 2003), both in conservation units. Outside of conservation units, 16 species were recorded in a study by Ribeiro and Melo (2013), 13 species were recorded by Bernardo and Melo (2013), and 19 species were recorded by Araújo et al. (2015). Thus, the area inventoried exhibited the highest species richness of medium- and large-sized mammals outside conservation units in the state of Goiás. It is possible that the mosaic nature of the study area contributed to



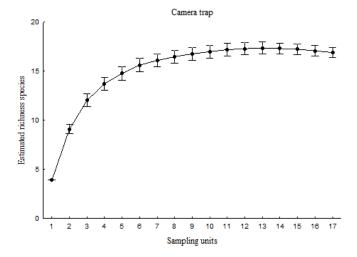


Figure 2. Species accumulation curve of medium and large-sized mammals recorded in transects and camera traps in the Cerrado area of Urutaí, Goiás, Brazil. The data were expressed in species richness estimates calculated using the Jackknife 1 method and 95% confidence intervals.

the high mammal richness found in the present study, since the large-sized mammal species need larger areas for foraging and diversified environments to explore a large resource variety (Lyra-Jorge et al. 2008; Brady et al. 2011).

The sampling methods used were effective for recording the species and showed evidence of a high species richness. Footprints and camera trapping were demonstrated to be the most effective methods to detect mammals. Likewise, these methods were effective in Ribeiro and Melo (2013), Prado et al. (2008) and Silva (2012). According to Silveira et al. (2003), camera trapping is the most appropriate method for mammal inventory in all environmental conditions. However, the high percentage of species recorded by only one sampling method reinforces the importance of combining different methods to increase the capture success.

The estimated species richness had calculated 1.88 species by camera trapping and 2.89 species in the

transects beyond the observed species richness (Figure 2), and together with the stabilization of the species accumulation curves, this indicates that the sampling effort was sufficient for obtaining a robust inventory of the local mammal species, as highlighted by Heltshe and Forrester (1983).

In addition to the native species, also recorded were domestic ones which are recognized as disease vectors and as predators of wild animals. Dogs (*Canis lupus familiaris*) and cats (*Felis catus*) are the domestic animals considered to be the most common and widespread invasive exotic species worldwide, living in intense association with humans (Butler et al. 2004; Ferreira et al. 2011). A hunting blind located in a tree, most likely used by hunters in the region, was also found. The mentioned threats, along with habitat fragmentation and loss, indicate strong pressures on this rich mammalian fauna in the area studied.

Such threats require special attention, particularly for the 5 species regarded as endangered by the Brazilian list (MMA 2014). This significant number is higher than that in other studies in the state, such as Campos and Lage (2010) with three endangered species and Bernardo and Melo (2013) with one endangered species; these results are similar to other studies such as Ribeiro and Melo (2013) and Silva (2012), both with five endangered species. However, this number may be underestimated, as discussed by Chiarello et al. (2008), because of the lack of a state list of endangered species.

Until the publication of the work by Chiarello et al. (2008), lists of endangered species were available for six Brazilian states (Rio Grande do Sul, Paraná, São Paulo, Rio de Janeiro, Minas Gerais and Espírito Santo), with 53 endangered species present in one or more states that were not on the national list. Some of these species were included in the lists of the six states, such as the South American Tapir (*Tapirus terrestris*), the White-lipped Peccary (*Tayassu pecari*) and the Collared Peccary (*Pecari tajacu*).

The study area has high mammal diversity, including the presence of endangered species, and is not within any conservation unit. Thus, it is prone to various risks. This study contributes to the knowledge of Cerrado mammal species and indicates the need to adopt conservation measures for the regional conservation of the mammalian fauna.

ACKNOWLEDGEMENTS

We thank the Goiano Federal Institute – Urutaí Campus for the support, Fabio Borges de Oliveira for assistance with the fieldwork, the editor and the anonymous reviewers for their constructive comments, the Brazilian Federal Agency for Support and Evaluation of Graduate Education (Coordenação de Aperfeiçoamento de Pessoal de Nível Superior – CAPES) for the scholarship

granted to Estrela, D. C., and the Ministry of Education (Ministério da Educação) for the scholarships granted to D.C. Souza, J.M. Souza, and A.L.S. Castro.

LITERATURE CITED

- Alves R.R.N., B.R. Maria Gonçalves and W.L.S. Vieira. 2012. Caça, uso e conservação de vertebrados no semiárido Brasileiro. Tropical Conservation Science 5(3): 394–416. http://tropical conservationscience.mongabay.com/content/v5/TCS-2012_Vol_5%283%29_394-416_Alves_et_al.pdf
- Araújo, G.R., P.M. Silva, D.C. Estrela, A.L.S. Castro. 2015. Mamíferos de médio e grande porte em um fragmento florestal de Cerrado no município de Ipameri-GO. Multi-Science Journal 1(1): 55–61. https://www.ifgoiano.edu.br/urutai/periodicos/multi-science/article/view/48
- Azevedo F.C. and F.G. Lemos. 2012. Rastros e pistas: guia de mamíferos de médio e grande porte do Triângulo Mineiro e sudeste de Goiás. Uberlândia: Grupo de Mídia Brasil Central. 115 pp.
- Beuchle, R., R.C. Grecchi, Y.E. Shimabukuro, R. Seliger, H.D. Eva, E. Sano and F. Achard. 2015. Land cover changes in the Brazilian Cerrado and Caatinga biomes from 1990 to 2010 based on a systematic remote sensing sampling approach. Applied Geography 58: 116-127. doi: 10.1016/j.apgeog.2015.01.017
- Bernardo, P.V.S. and F.R. Melo. 2013. Assemblage of medium and large size mammals in an urban Semideciduous Seasonal Forest fragment in Cerrado biome. Biota Neotropica 13(2): 76–80. doi: 10.1590/S1676-06032013000200008
- Bocchiglieri A., A.F. Mendonça and R.P.B. Henriques. 2010. Composição e diversidade de mamíferos de médio e grande porte no Cerrado do Brasil central. Biota Neotropica 10(3): 169–176. doi: 10.1590/S1676-06032010000300019
- Brady, M.J., C.A. McAlpine, H.P. Possingham, C.J. Miller and G.S. Baxter. 2011. Matrix is importante for mammals in landscapes with small amounts of native forest habitats. Landscape Ecology 26(5): 617–629. doi: 10.1007/s10980-011-9602-6
- Butler, J.R.A., J.T. Du-Toitand and J. Bingham. 2004. Free-ranging domestic dogs (*Canis familiaris*) as predators and prey in rural Zimbabwe: threats of competition and disease to large wild carnivores. *Biological conservation* 115(3): 369–378. doi: 10.1016/S0006-3207(03)00152-6
- Campos, F.S. and A.R.B. Lage. 2010. Mastofauna; pp. 162–179, in: A.R.B. Lage, A.S. Fernandes, C.S.A. Pereira, D.S. Pena, E.D. Porfírio-Junior, F.S. Campos, L.F.R. Holanda, T.M. Alves, T.M. and A.G. Chiarello, A.G. 1999. Effects of fragmentation of the Atlantic forest on mammal communities in south-eastern Brazil. Biological Conservation 89(1): 71–82. doi: 10.1016/S0006-3207(98)00130-X
- Chiarello, A.G. 2000. Density and population size of mammals in remnants of Brazilian Atlantic Forest. Conservation Biology 14(6): 1649–1657. doi: 10.1111/j.1523-1739.2000.99071.x
- Chiarello, A.G., Aguiar, L.M.S., Cerqueira, R., Melo, F.R., Rodrigues, F.H.G. and Silva, V.M.F. 2008. Mamíferos ameaçados de extinção no Brasil; pp. 680–880, in: A.B.M. Machado, G.M. Drummond and A.P. Paglia (eds.). Livro Vermelho da Fauna Brasileira Ameaçada de Extinção. Volume II. Brasília: Fundação Biodiversitas. http://www.icmbio.gov.br/portal/images/stories/biodiversidade/fauna-brasileira/livro-vermelho/volumeII/Mamiferos.pdf
- Ciuti S., J.M Northrup, T.B. Muhly, S. Simi, M. Musiani, J.A. Pitt and M.S. Boyce. 2012. Effects of humans on behaviour of wildlife exceed those of natural predators in a landscape of fear. PLOS ONE 7(11): e50611. doi: 10.1371/journal.pone.0050611
- Colwell, R.K. 2013. Estimates: statistical estimation of species richness and shared species from samples. Version 8.2. Accessed at http://viceroy.eeb.uconn.edu/estimates, 20 July 2013.
- Colwell, R.K. and J.A. Coddington. 1994. Estimating terrestrial

- biodiversity through extrapolation. Philosophical Transactions: Royal Society of London B 345(1311): 101–118.
- Costa, L.P. 2003. The historical bridge between the Amazon and the Atlantic Forest of Brazil: a study of molecular phylogeography with small mammals. Journal of Biogeography 30: 71–86. doi: 10.1046/j.1365-2699.2003.00792.x
- Ferreira, J.P., I. Leitao, M. Santos-Reis and E. Revilla. 2011. Humanrelated factors regulate the spatial ecology of domestic cats in sensitive areas for conservation. PLOS ONE 6(10): e25970. doi: 10.1371/journal.pone.0025970
- Fonseca G.A.B., G. Herrmann, Y.R.L. Leite, R.A. Mittermeier, A.B. Rylands and J.L. Patton. 1996. Lista anotada de mamíferos do Brasil. Occasional Papers in Conservation Biology 4: 1–38.
- Graham K., A.P. Beckerman and S. Thirgood. 2004. Human–predator–prey conflicts: ecological correlates, prey losses and patterns of management. Biological Conservation 122(2): 159–171. doi: 10.1016/j.biocon.2004.06.006
- Grecchi, R.C., Q.J. Gwyn, G.B. Bénié, A.R. Formaggio and F.C. Fahl. 2014. Land use and land cover changes in the Brazilian Cerrado: a multidisciplinary approach to assess the impacts of agricultural expansion. Applied Geography 55: 300–312. doi: 10.1016/j. apgeog.2014.09.014
- Heltshe, J.F. and N.E. Forrester. 1983. Estimating species richness using the Jackknife procedure. Biometrics 39(1): 1–11. doi: 10.2307/2530802
- Johnson, M.A.; P.M. Saraiva and D. Coelho. 1999. The role of gallery forests in the distribution of Cerrado mammals. Revista Brasileira de Biologia 59(3): 421–427. doi: 10.1590/S0034-71081999000300006
- Lyra-Jorge, M., Ciocheti, G. and Pivello, V. 2008. Carnivore mammals in a fragmented landscape in northeast of São Paulo State, Brazil. Biological Conservation 17(7): 1573–1580. doi: 10.1007/s10531-008-9366-8
- Mamede, S.B. and C.J.R. Alho. 2008. Impressões do Cerrado & Pantanal: Subsídios para a observação de mamíferos silvestres não voadores. 2nd Edition. Campo Grande: Editora UFMS. 208 pp.
- Margalida A., D. Campión and J. Donázar. 2014. Vultures vs livestock: conservation relationships in an emerging conflict between humans and wildlife. Oryx 48(2): 172–176. doi: 10.1017/S0030605312000889
- Melo, N.F.V. 1995. Urutaí: revelando sua história. Urutaí: Prefeitura Municipal de Urutaí, Secretaria Municipal de Educação, 1995.
- Mendonça L.E.T., C.M. Souto, L.L. Andrelino, W.M.S. Souto, W.L.S. Vieira and R.R.N. Alves. 2011. Conflitos entre pessoas e animais silvestres no Semiárido paraibano e suas implicações para conservação. Sitientibus série Ciências Biológicas 11(2): 185–199. http://pkp.uefs.br/ojs/index.php/sitientibusBiologia/article/download/107/142
- MMA (Ministério do Meio Ambiente). 2014. Lista Oficial das Espécies da Fauna Brasileira Ameaçadas de Extinção. Portaria n. 444, de

- 17 de dezembro de 2014. Diário Oficial da República Federativa do Brasil, Brasilia, DF. Seção 1, 245: 121–126. http://www.ibama.gov.br/category/1?download=64%3A03-03&start=60
- Myers, N., R.A. Mittermeier, C.G. Mittermeier, G.A.B. Fonseca, and J. Kent. 2000. Biodiversity hotspots for conservation priorities. Nature 403(6772): 853–858. doi: 10.1038/35002501
- Paglia, A.P., G.A.B. Fonseca, A.B. Rylands, G. Herrmann, L.M.S. Aguiar, A.G. Chiarello, Y.L.R. Leite, L.P. Costa, S. Siciliano, M.C.M. Kierulff, S.L. Mendes, V.C. Tavares, R.A. Mittermeier and J.L. Patton. 2012. Annotated Checklist of Brazilian Mammals. 2nd Edition. Occasional Papers in Conservation Biology 6: 76 pp. http://www.conservation.org.br/publicacoes/files/annotated_checklist_of_brazilian_mammals_2nd_edition.pdf
- Prado, M.R.; E.C. Rochaand G.M.L. Del-Giudice, G.M.L. 2008. Mamíferos de médio e grande porte em um fragmento de Mata Atlântica, Minas Gerais, Brasil. Revista Árvore 32(4): 741–749. http://www.scielo.br/pdf/rarv/v32n4/a16v32n4.pdf
- Ribeiro, P. and F.R. Melo. 2013. Mamíferos de médio e grande porte de uma área agricultável em Terezópolis (GO) com notas sobre métodos de amostragem. Neotropical Biology and Conservation 8(2): 68–78. doi: 10.4013/nbc.2013.82.02
- Santos, A.J. 2003. Estimativas de riqueza em espécies; pp. 19–41, in: L. Cullen-Junior, R. Rudran and C. Valladares-Pádua (orgs.). Métodos de estudos em Biologia da Conservação e Manejo da Vida Silvestre. Curitiba: UFPR, Fundação O Boticário de Proteção à Natureza.
- Silva, P.M. 2012. Mamíferos silvestres de médio e grande porte em fragmentos do cerrado no município de Ipameri, Sudeste Goiano [M.Sc. dissertation]. Catalão: Universidade Federal de Goiás – Regional Catalão.
- Silva, R.A. 2003. Análise Ambiental das Nascentes do Córrego Roncador, Município de Urutaí-GO. Monograph Geografia. Pires do Rio: Universidade Estadual de Goiás. 35 pp.
- Silveira, L., A.T.A. Jácomo and J.A.F. Diniz-Filho. 2003. Camera trap, line transect census and track surveys: a comparative evaluation. Biological Conservation 114(3): 351–355. doi: 10.1016/S0006-3207(03)00063-6
- IUCN. 2014. The IUCN Red List of threatened xpecies. Version 2014.2. Accessed at http://www.iucnredlist.org, 2 November 2014.
- Wilson, D.E. and D.A. Reeder. 2005. Mammal species of the world: a taxonomic and geographic reference. Baltimore: Johns Hopkins University Press. 2142 pp.

Authors' contribution statement: The data collection was performed by DCE, DCS, JMS. The data analysis and the preparation of the manuscript were conducted by all the authors.

Received: 2 February 2015 **Accepted:** 7 June 2015

Academic editor: Guilherme Siniciato Terra Garbino